
## **INSTRUCTIONS**

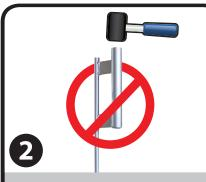
## **Swooper Banners**



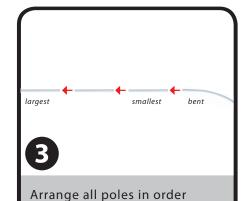
Includes:
3 Section Straight Poles
1 Bent Pole
Nylon Flag Tie
Ground Spike



DO NOT install near trees, wires, poles or buildings.



Install ground spike by hammering on the top of the main part of the steel rod with a rubber mallet (not included). DO NOT hammer peg attachment.



from smallest to largest and


connect.



Slide banner onto assembled pole starting at the bent end. Make sure to slide the pole completely inside the reinforced pocket at the end of the pole sleeve.



Insert nylon flag tie through the grommet or black loop anchor at the bottom end of the banner. Close nylon flag tie tightly around pole.





This product is for outdoor promotional use only and should not be left out in extreme weather conditions. Please use common sense guidelines and do not display this product outdoors when extreme winds or storms may be present.